WRITING OVERVIEW OF CORONAVIRUS (COVID- 19) AND CONCLUSION UTILIZING RFO CLASSIFIER

Yogesh Mishra, Sk Hasane Ahammad

Abstract--- Mankind's history is watching an abnormal time battling an imperceptible foe; the novel COVID-19 coronavirus. At first, I saw in the Wuhan area of China, presently fastly spreading the world over. SARS-CoV-2 is a new virus responsible for an outbreak of respiratory illness known as COVID-19, which has spread to several countries around the world. There is no specific treatment for disease caused by a novel coronavirus. However, many of the symptoms can be treated and therefore, treatment based on the patient's clinical condition. The specific manifestations incorporate fever, hack, weariness, pneumonia, migraine, the runs, hemoptysis, and dyspnea. Preventive estimates, aimed at example, covers, hand cleanliness rehearses, evasion of open contact, case identification, contact following, then isolates remain compelling aimed at diminishing the transmission. Until this point in time, no particular antiviral treatment is demonstrated powerful. Thus, contaminated individuals principally depend on symptomatic treatment and substantial consideration. Even though these investigations had significance towards control an open crisis, more research should be led to give significant & dependable approaches to deal with this sort of general wellbeing crisis in both short-and long haul.

Keywords 2019-nCoV, epidemiology, causes, prevention & control, review

1. Introduction

As indicated through the World Health Organization (WHO), 2 747053 Confirmed cases the Last update: 24 April 2020, 05:30 GMT+11:46, 191899Confirmed passing's Last update: 24 April 2020, 05:30 GMT+11:46, 213 Countries, zones or domains with cases [1]. COVID-19 is the First driving reason for death around the world, with the death rate evaluated to increase to the primary high situation by 2030. The procedure of indicative imaging assumes a crucial job during the determination of coronavirus. The coronavirus for the most part happens because of Respirational corruptions that can remain connected thru droplets of several sizes: as soon as the droplet elements are >5-10 µm in distance across they remain referred towards by way of respirational drops, then as soon as on that point remain <5µm in breadth, they remain referred towards as per drop cores. As designated through current proof, the COVID-19 infection remains principally interconnected among persons through respirational beads & contact courses.

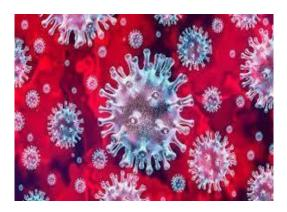


Figure1: Coronavirus Image.

In humans, coronavirus has been identified various respiratory organs. This virus attacks both upper and lower respiratory organs like lungs. This is recognized in 1965, a virus named as "B8140". Nowadays, most of the people infected COVID 19 and experienced the illness of the respiratory systems. For this virus, no special medicine and treatment are available, the patient only recovers when the special treatment given to respiratory organs. The older age people under laying the medical symptoms such by way of diabetes, heart disease and cancer people most serious about this. The best method towards avoid disease is to slow down the communication rate; the individual caring and continuously washing hands is the best prevention. Alcoholic sanitizers have to be rubbed frequently and do not touch your face.

2. Symptoms:

The covid19 transmited through saliva and discharge virus samples from the nose to person. The infected persons can easily identify symptoms like cough and sneeze until there is no particular treatment or vaccine for COVID 19. Entire globe researchers have trailed the clinical investigation for a potential drug. The WHO continuously monitor the updated data on clinical evaluations.

3. Prevention:

- > Consistently wash your hands with sanitizer or soap.
- ➤ We should maintain a 2meter distance between person to person.
- ➤ Avoid to touching the face.
- ➤ At coughing and sneezing cover the mouth.
- > At unwell situations, stay at home.
- > Avoid smoking.
- ➤ Unnecessary travels and large groups of people necessary to avoid and maintained physical distance.

These are the main indications comprises the fever, dry cough & tiredness. The general indications include the main symptoms are shortness of breath, pains sore throat.

4. Diagnosis process:

The COVID 19 virus is a medium-size RNA type; it is visible on an electron micrograph. 30 kb long nucleic acid positive in nature are the COVID19 structure. All COVID 19 cells developed in the plasma cells and infected through resipretory organs. Normal antibodies cannot destroy these cells in human beings. The corona virus is an envelope in structure and non-segmented RNA virus. The epidemic bacteria damage the respiratory syndrome and decreases the immunity system.

5. Methods:

The pneumonia type symptoms observed on any humans then necessary to follow expert suggestions. This is an epidemic disease an emerging diagnosis and special treatments are necessary.

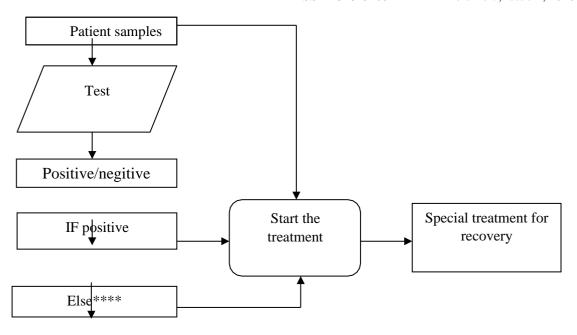


Figure 2: diagnosis and treatment

Fig 2 explains about the diagnosis process and treatment steps. In this, at very first stage doubtful patients samples are collected for diagnosis process. When this test becomes positive, then automatically a special treatment has been started. If the test results said negative, the decision is followed by a patient.

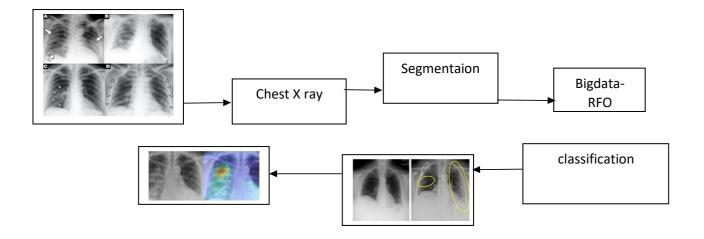


Figure 3: RFO-segmentation

Fig 3 explains about chest x-ray analysis of COVID19 patient, in this at first stage apply the segmentation technique for preprocessing. After the first phase, random forest optimization is applied. With this technique, we classify the lungs and respiratory system position clearly.

6. Results:

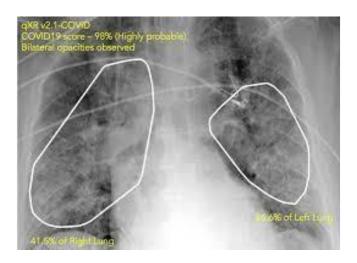


Figure 4: COVID19patient virus identification.

Fig 4 describes that virus identification in lungs, this position is clearly classified by random forest optimization with geometry computations.

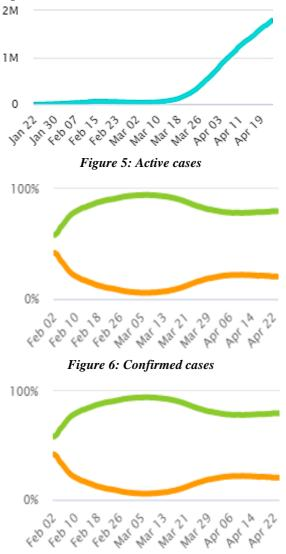


Figure 7: Recovered cases

From fig 5 to 7 demonstrate that various types of graphical representation for analyzing the confirmed, active and recovered patient's data. These analyses are starting from feb 02 2020 to apr 22 2020.

7. Conclusion:

There has been a quick flood to investigate because of the episode of 2019-nCoV. During this early retro, inspects consume remained circulated exploring the enquiry of infection transmission, causes, clinical sign too end, expectation, & control of the novel crown infection. Studies researching neutralization then control measures consume begun towards bit by bit increase. Studies giving confirmation on expectation then control measures remain basically expected towards restrict the impact of the scene. Government workplaces have quickly melded continuous intelligent revelations into open courses of action at the system, neighborhood, & national levels to chill out just as thwart the further spread of the 2019-nCoV.

References

- [1] https://www.who.int/emergencies/diseases/novel-coronavirus-2019
- [2] WMHC. Wuhan Municipal Health and Health Commission's Briefing on the Current Pneumonia
- [3] Epidemic Situation in Our City. 2020, http://wjw.wuhan.gov.cn/front/web/showDetail/2019123108989 (accessed on 1 February 2020).
- [4] Li, Q.; Guan X.; Wu, P.; Wang, X.; Zhou, L.; Tong, Y.; Ren, R.; Leung, K. S.M.; Lau, E. H.Y.; Wong, J.Y.; Xing, X.; Xiang, N.; Wu, Y.; Li, C.; Chen, Q.; Li, D.; Liu, T.; Zhao, J.; Li, M.; Tu, W.; Chen, C.; Jin, L.; Yang, R.; Wang, Q.; Zhou, S.; Wang, R.; Liu, H.; Luo, Y.; Liu, Y.; Shao, G.; Li, H.; Tao, Z.; Yang, Y.; Deng, Z.; Liu, B.; Ma, Z.; Zhang, Y.; Shi, G.; Lam, T.T.Y.; Wu, J.T.K.; Gao, G. F.; Cowling,
- [5] B. J.; Yang, B.; Leung, G. M.; Feng, Z. Early Transmission Dynamics in Wuhan, China, of Novel Coronavirus–Infected Pneumonia. The New England Journal of Medicine 2020, DOI: 10.1056/NEJMoa2001316.CDC. 2019 Novel Coronavirus, Wuhan, China. https://www.cdc.gov/coronavirus/2019-nCoV/summary.html (accessed on 1 February 2020). WHO. Novel Coronavirus–China.https://www.who.int/csr/don/12-january-2020-novel-coronavirus-china/en/ (accessed on 1 February 2020).
- [6] Zhu, N.; Zhang, D.; Wang, W.; Li, X.; Yang, B.; Song, J.; Zhao, X.; Huang, B.;; Shi, W.; Lu, R.; Niu, P.; Zhan, F.; Ma, Z.; Wang, D.; Zu, W.; Wu, G.; Gao, G.F.; Tan, W. A Novel Coronavirus from Patients with Pneumonia in China, 2019. New England Journal of Medicine 2020, DOI: 10.1056/NEJMoa2001017
- [7] WHO. Novel Coronavirus-Japan (ex-China). https://www.who.int/csr/don/17-january-2020-novel-coronavirus-japan-ex-china/en/ (accessed on 1 February, 2020).
- [8] Virological.org. Novel 2019 Coronavirus Genome. http://virological.org/t/novel-2019-coronavirus-genome/319 (accessed on 1 February 2020).
- [9] Fehr, A.R.; Channappanavar, R.; Perlman, S. Middle East respiratory syndrome: emergence of a pathogenic human coronavirus. Annual review of medicine 2017, 68, 387-99.
- [10] WHO. Statement on the second meeting of the International Health Regulations (2005) Emergency Committee regarding the outbreak of novel coronavirus (2019-nCoV). https://www.who.int/news-room/detail/30-01-2020-statement-on-the-second-meeting-of-the-international -health-regulations- (2005)-emergency-committee-regarding-the-outbreak-of-novel-coronavirus-(2019-ncov) (accessed on 1 February 2020).
- [11] Zhou, P.; Yang, X.L.; Wang, X.G.; Hu, B.; Zhang, L.; Zhang, W.; Si, H.R.; Zhu, Y.; Li, B.; Huang, C.L.; Chen, H.D.; Chne, J.; Luo, Y.; Guo, H.; Jiang, R.D.; Liu, M.Q.; Chen, Y.; Shen, X.R.; Wang, X.; Zheng, X.S.; Zhao, K.; Chen, Q.J.; Deng, F.; Liu, L.L.; Yn, B.; Zhan, F.Z.; Wng, Y.Y.; Ziao,

G.; Shi, Z.L. Discovery of a novel coronavirus associated with the recent pneumonia outbreak in humans and its potential bat origin. bioRxiv 2020. doi: https://doi.org/10.1101/2020.01.22.914952.