# Leaf Disease Classification Using Deep Cnn

S. Mahalakshmi<sup>1</sup>, Veena.N<sup>2</sup>, Ashwini N<sup>3</sup>, Vinutha K<sup>4</sup>

<sup>1</sup>Assistant Professor, Dept of ISE BMS Institute of Technology and Management, Bengaluru, Karnataka, India

Email: <sup>1</sup>maha.shanmugam@bmsit.in, <sup>2</sup>veena@bmsit.in, <sup>3</sup>ashwinilaxman@bmsit.in, <sup>4</sup>vinuthak\_ise2014@bmsit.in

## Abstract

In this paper we are considering the great outcome of Convolution Neural Networks (CNNs) in the field of images. Here we utilize the convolution systems to show improvement in the model to identify the plant sickness. An innovative method inspires a simple framework which classifies the sickness from sound leaves in speedy manner. In the model which will be discussed will apparently analyze in identification of nearness of leaf followed by the sound recognition of leaves and maladies in 4 distinct. It has the capacity to recognize plant leaves form their environment. Every basic requirement to implement this model has completely represented through the paper, right from getting pictures to build the database till survey by farming specialist. The experimental results of this malady acknowledge model shows the accuracy in between 92% to 98%, for isolated class test at the maximum of 96.3%

## **1. INTRODUCTION**

The plant disease is mainly because of the issues of feasible cultivation and environmental change. Investigation results show that atmosphere change can regulate the rates and stages of pathogen development; similarly it prompts physiological progress of host pathogen. In the productive plant major issue is dealt in the security of sickness which is been identified as an issue with respect to the change in the atmosphere and feasibility in horticulture. The results obtained validate that change in the environmental canalso adjust the rates and stages of improvement in pathogen, it will likewise alter have opposition, which prompts changes physiologically in the interactions with respect to host-pathogen. Whereas circumstance will additionally muddlein the way today, maladies can be exchanged comprehensively additional effectively with any other time in recent memory. New sicknesses can happen in spots anywherethey stayed already unknown and, characteristically, there was no nearby mastery which can battle them. As there no experience in utilization of pesticide which will source for the haullong opposition of the pathogens with respect to the development and with the capacity of battle back there will decrement seriously. Auspicious and precise determination of leaves in plant maladies is unique of the supports of exactness in the field of horticulture. It isserious to anticipate pointless to waste the budgetary and assets in different source, accordinglyachieving more beneficial formation, by tending to the long haul pathogen oppositionimprovement issue and alleviating the negative impacts of atmosphere change. In the evolving condition, fitting and opportune ailment of ID will nearly including aversion which has never increased substantially. There will be few ways which are different in identification of plant pathologies. A rareillnesses which have many unmistakable indications, or the impression of winds to recognize thepastby keeping the point which is really possible to act, and with those situations, a modern examination will becompulsory.

Most ailments create some sort of indication which will fall in obviousrange, so the unassisted eye examination of aequipped proficient in the procedure which is the prime embraced and practically speaking for plant ailment discovery. So we can achieve the exact plantsickness which will be examined by a plant pathologist as they must have abundant abilities in perception to achieve the goalwhich will be recognized by the symptoms in trademark. Variations now manifestations shown by the most affected plants which may quick an inappropriate conclusion as traineein plant experts and specialists will be facing a number of troubles while deciding with respect to plant pathologist expert. We can develop a framework which can mechanize and will be intended to lend the help recognition of ailments in plants with respect to appearance of plants and chromatic side effects will be an unbelievablesupport to beginners in the procedure of cultivation and stillequipped experts can framework confirmation for diagnosing the sickness.Progresses in PC visualizationwill provide a chance to improvise and grow with the act of exactplant guarantee and we can extend expand the market of PC visualized applications in the arena of exactnesshorticulture. Molesting regular computerized portrait handling procedures can be an example for shading along with utilization of point thresholdandarrangement of examination plant ailments.Different various methodologies are right now utilized for identifying plant infections andutmost basic systems are false neural systems and machines which are victories called support Vector Machines (SVMs). All arejoined by various techniques for picture preprocessing for better component extraction. In intelligence applied artificially and psychological knowledge, data will be handed by ANN that is worldview that was stirred by theway systems which are censored organically, sensory systems, which is exampled as the process data in the cerebrum. The cerebrum is preparedout of an enormous figure of exceedingly connected neurons cooperating to overcome the issues explicitly. A fake neuron is a preparing component with numerous bases of informationwhich can yield. Fake neurons which will have numerous yields and only those will precisely yieldone which will be considered.

Their sources of info can provide a range between 0 and 1 with respect to an incentive. Likewise, the load of information in each neuronwill be used ingeneral predilection. The contribution of the individual yield is obtained by communicating the genuine numbers about loads. The inclination is used to obtain an yield 1 with respect to the opportunity obtained by the simple neuron. For any neuron with enormous predisposition it is very difficult to yield 1, nevertheless if the inclination is negative then it is tough to yield 1. The strategy portrayed in this paper is added methodology in identification of plant illnessesusing the deep convolutionsystem which is a neural system adjusted and prepared to suitablefit the database of a sickness of different plant which isaccumulated autonomously on plant leaves. The model created mainly deals with the curiosity and development on the foundation of sound leaves with respect to pictures of different classes. The recognition of leaves sickness is been empowered in this model. Here there will be using CNN.

#### 2. MODEL DESCRIPTION

The whole system of building up the model for plant ailment acknowledgment utilizing profound CNN is depicted further in detail. The total procedure is isolated into a few vitalstages in subsections underneath, beginning with social affair pictures for grouping processutilizing profound neural systems.

## A. THE DATASET

Fitting datasets are required at all the phases to acknowledgment the article inquire about, starting from stages like preparing till assessing thecalculations of the acknowledgment in presentation. Everypictures gathered for the input to the model will be the dataset mostly took

from the Internet, looked byailment and name of the plant on different resources. Three classes spoke to plant illnesses whichmight be outwardly decided from the plant leaves. With the request obtained to recognize sound leaves from the dataset of infectedones, where more than one class was included within dataset. The new dataset contains just pictures of sound leaves. Anadditional set that is class added to thedataset will have foundation pictures which are advantageous to become increasinglyprecise grouping. Along these lines, profound neural system could be prepared to separate theleaves from the encompassing. The fundamental objective of theintroduced examination is toprepare the system to gain proficiency with the highlights that recognize one class from theothers. In this manner, when utilizing progressively expanded pictures, the shot for thesystem to become familiar with the proper highlights has been expanded. At last, a databasecontaining 5000 pictures for preparing and 1500 pictures for approval has been made.

## **B. IMAGE PROCESSING AND LABELLING**

Definitely pictures will have various goals and quality depending upon the different arrangements across different sources. In order to pick up the consistency of preprocessing of pictures used from the dataset will use a system and a classifier called neural system classifier.

Moreover, the strategy behind preprocessing of picture will include trimming the pictures with a considerable numbers, creating the square everywhere the leaves, so as to feature the locale of intrigue at the leaves of the plant. Amid the period of gathering the pictures to build the dataset, pictures withlittler goals then measurement under 500 pixels will not be considered as substantial pictures required to the dataset.Likewise, just the pictures somewhere the locale of intrigue which was a goal kept at higher stood setas a partof qualified possibility required to build the dataset. In that manner, which was guaranteed with the pictures comprise all the required data to highlight learning. Pictures utilized to build the dataset werepicture which is reset with the size to 256\*256 for lessen the season of preparing.Numerous assets can be found via seeking over the Internet, yet their importance isfrequently inconsistent. In light of a legitimate concern for affirming the precision of classes in the dataset, at first gathered by a catchphrases look, rural specialists inspected leaf pictures and marked every one of the pictures with fitting infection abbreviation. As it is known, it is imperative to utilize precisely ordered pictures for the preparation and approval dataset. Justin that manner may a fitting and dependable distinguishing the created model. At the stage, copied pictures that remained left after the underlying emphasis the social occasion while gatheringpictures into respective classes were expelled from the dataset.

## C. TRAININGNEURAL NETWORK

Preparing a system which is convolutional system in neural system aimed at making a picture order model obtained from the dataset was proposed. Here are a few surely understood cutting edge profound learning structures, for example, AI and Python library Lua, Torch7 and Theano respectively. TFLearn presents a High-Level API that makes neural system building and preparing quickand simple. This API is natural and completely perfect withTensorflow.Layers are a centercomponent of TFLearn. While totally characterizing a model utilizing Tensorflow operations can be tedious and monotonous, TFLearn brings "layers" that speak to a unique arrangement of tasks to make building neural systems increasingly advantageous. For instance, a convolutional layer will:

• Make and instate loads and inclinations factors

- Apply convolution over approaching tensor
- Include an actuation work after the convolution And so on...

tflearn.conv\_2d(x, 32, 5, activation="relu", name="conv1")TFLearn additionally gives a wide range of operations to be utilized when assembling aneural system. These operations are right off the bat intend to be a piece of the above layerscontentions, yet they can likewise be utilized autonomously in some other Tensorflowdiagram for comfort. Practically speaking, simply giving the operation name as contention issufficient, (for example, activation"relu" or regularizer "L2" for conv\_2d), yet a capacity canlikewise be accommodated further customization.

The square structure is fundamental in a system i.e. convolutional neural system at convolutional layer. The layered &#39 is the parameters which are included in a lotof objects called learnable pieces will have a little open field yet reach out through the full profundity of the info volume. Linear units which are Redressed (ReLU) stay utilized as they auxiliary for immersing nonlinearity's. With this actuation work for learning parameters of rectifiers and it will the improve exactness improves exactness atinsignificant additional computational expense. It is characterized asf(zi) is equal to the maximum of 0 and zi, where zistates to the contribution of the non-linear actuation function(f) of thei<sup>th</sup> channel.Profound ReLUsused with CNN which will be trained a number of times quicker. The strategy stays connected towards the yield of everyconvolutional stage and completely associated with that layer.Notwithstandingthe required yield, the information standardization isn't essential, which is connected afterReLU non-linearity after applying the first and second stages in convolutional layer since it decreases the blunder rates at top-1 andtop-5. While applying CNN, neurons inside a concealed layer stay fragmented into a "highlightmaps.&quot.A component which is inside a neurons is mapped to share a predisposition and weight which will be similar.Neurons present inside the element chart look for a similar component. These obtained neurons are used as one of a kind since they are associated with numerous neurons in the inferior layer. Thus for the principal concealed layers, an element guide will include neurons inside that will be associated with various areas of the info picture. The hidden layers is fragmented into highlight maps somewhere every neuron in a component in a map which searches for a similar element however at various places of the information picture. Essentially, the component chart is the consequence of relating convolution over apicture. Every layer's highlights are shown in an alternate square, where perception speaks to he most grounded enactment for the gave highlight map, beginning from the mainlayer of convolutional, wherever highlights is taken from the each individual pixels to straightforward lines, in order to know highlights like shapes and pieces of certain leaves are taken from the last layer of convolutional. In order to know the nonlinearity down sampling one of the most significant layer of CNN is considered, which is called a pooling layer. Pooling is a type of task which gives us a type of interpretation invariance, which worksautonomously with each profundity cut of the information and spatially resized. Covering pooling kind of task isusefully connected to decrease over fitting. An additional layer called dropout is considered for decreasing over fitting, which has 2 completely associated layers. Be that as it may, theweakness of dropout is associated with it builds preparing time is two to three times contrasting with a typical eural system of the precise design [50]. The Bayesian enhancement explores additionally demonstrated that ReLUs and dropout have cooperative energy impacts, which implies that it is beneficial when they are utilized together. In this particular work we have used maxpooling. The development in CNNs allude deals with the capacity to absorb rich middle level picture portrayalsinstead of hand-structured low-level highlights utilized in other picture arrangementtechniques.

## **D. PERFORMING TESTS**

The regular methodology in estimating execution of counterfeit neural systems is part information that is present in preparation set which will be test set then afterward preparing a systemwith neuralconceptin the preparation set which is been utilized in set which is used for test forecast. In this way, since the first results are the set used for testing and in the model developed we anticipate the results which are well known and the precision used in our model forecast will be determined. Various tests which will be performed with as many as 1500 unique pictures, and then they are used to be prepared with 5000 pictures used from the database. In order to perform the exactness test, an 8 fold procedure called cross validation procedure stood utilized to assess a prescient model. At the approved methodology which rehashed next each thousand preparing emphasis. Generally speaking assessed consequence the test used is graphically taken as top-1, we can use top class to test (the one having the most noteworthy likelihood) the equivalent of the objective mark.

## E. FINE TUNIG

Fine Tuning will build the effectiveness or adequacy for a procedure, otherwise capacity by creating little alterations to improve or streamline the outcome. The new softmax classifier will be prepared sans preparation utilizing the back-spread calculation with information is portrayed from the dataset. The dataset used has 4 distinct classes, because of the littler size of the utilized dataset for the examination after contrasted with ILSVRC -2012, ImageNet, overfitting was obliged by utilizing lesser introductory of the learning rates which will be calibrated by shrouded layers. We will be setting to 10 as the learning rate of the top layer and the other seven learning layers the learning rate will be set to 0.1. The back spread calculation kept running for almost 1, 00,000 emphases and the procedure of adjusting will be continuedby changing parameters in the shrouded layers and hyperparameters. One of the most appropriate modelsused to identify plant disease discovery and will be accomplished through the procedure in trial modification of certain parameters.

## **3. RESULTS AND DISCUSSION**

Antotal of 4000 pictures are collected from numerous sources, example database are the sites from Google and Plant village, which includesseveral times of event of plant leaves diseases. There exist 3 classes of diseases and also the classification of healthy leaf. The sorts of plant leaf diseases are appeared as follows: 1.bacterial spot 2.yellow leaf curl virus 3. late blight 4.healthy classification





# OUTPUTS

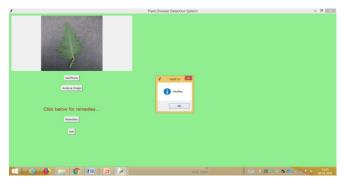


fig: Leaf is classified as healthy

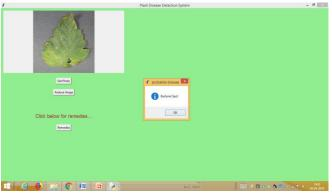


fig: Leaf is classified as bacterial spot

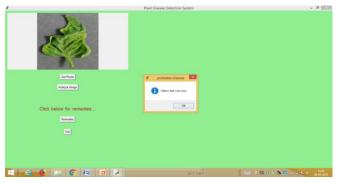


fig: Leaf is classified as yellow leaf curl virus

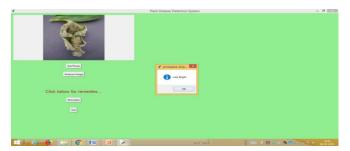


fig: Leaf is classified as late blight

# 4. CONCLUSION

Numerous strategies used in robotized or PC vision plant disease discovery and is a process called characterization, yet, this exploration field is deficient.What's more, there remainno arrangements available in business, the dependency on the plant leaf pictures will be form most of the managed plant species. Here in the paper we have discussed another methodology which consist of learning strategy which is utilized for investigating and we can consequently arrange and perform the identify plant illnesses from the pictures of leaf. The developed model had the option to identify nearness of leaf and will recognize sound leaves with 4 distinct maladies, which can be externally analyzed. In this total strategy was portrayed, individually, from gathering the pictures utilized for preparing and approval to picture preprocessing and growth lastly the technique of preparing the profound CNN and tweaking. Various tests which are performed are used to identify the exhibition of recently developed model. Original plant infection picture from the database will be made, available in excess of 3,000 unique pictures taken from the accessible Internet sources. The trial results accomplished exactness somewhere in the range of 91% and 98%, for independent class tests. The last in general precision of the prepared model was 96.3%. Tweaking has not indicated huge changes in the general precision, yet growth process had more prominent impact to accomplish good outcomes. As the exhibited strategy has not been abused, supposedly to be in the field of plant ailment is acknowledged, as there is no examinationrelated to the outcomes, utilizing the careful system. In correlation with different methods utilized and exhibited in Section 2, similar or far superior outcomes were accomplished, particularly when considering the more extensive number of classes in the introduced examination. In order to enhance the database pictures from various social sites are used and this will be improving the model precisely under various strategies of enlargement and calibration. In the future work one of the main objective is to develop a complete framework consisting of segments in server side required for the developed model with an application required to the highlights in shrewd cell phones with an example obtained from the infections in organic products related to plants, leafs pictures obtained from mobile camera. The application is used has a guide to ranchers (paying little mind to the dimension of involvement), empowering quick and proficient acknowledgment of plant ailments and encouraging the basic leadership process with affections to the utilization of synthetic pesticides.Moreover, future work will include distribution the use of the model through preparing the model for plant malady acknowledgment on more extensive land regions, consolidating airborne photographs of plantations and in vineyards caught by mechanisms and convolution neural systems for article location. For exploring the creators would like to achieve a substantial effect on economicdevelopment, influencing crop quality.

## **5. REFERENCES**

- [1] Xihai Zhang , Yue Qiao , Fanfeng Meng, Chengguo Fan, And Mingming Zhang, "Identification Of Maize Leaf Diseases Using Improved Deep Convolutional Neural Networks", date of publication June 6, 2018, date of current version June 26, 2018.
- [2] Rutu Gandhi Shubham Nimbalkar Nandita Yelamanchili Surabhi Ponkshe, "Plant Disease Detection Using Cnns And Gans As An Augmentative Approach", IEEE International Conference on Innovative Research and Development (ICIRD),2018.
- [3] K. Indumathi,1 R. Hemalatha,2 S. Aasha Nandhini3 And S. Radha, "Intelligent Plant Disease Detection System Using Wireless Multimedia Sensor Networks", IEEE WiSPNET 2017 conference.
- [4] Chaitali G. Dhaware, Mrs. K.H. Wanjale "A Modern Approach for Plant Leaf Disease Classification which Depends on Leaf Image Processing", 2017 International Conference on Computer Communication and Informatics (ICCCI -2017), Jan. 05 – 07,2017.
- [5] Tejal Deshpande, Sharmila Sengupta, K.S.Raghuvanshi ,"Grading & amp; Identification of Disease in Pomegranate Leaf and Fruit", International Journal of Computer Science and Information Technologies, Vol. 5 (3), 2014
- [6] Sannakki S.S., Rajpurohit V.S., NargundV.B."SVM-DSD: SVM Based Diagnostic System for the Detection of Pomegranate Leaf Diseases "Proceedings of InternationalConference on Advances in Computing. Advances in Intelligent Systems and Computing, vol 174. Springer, New Delhi