A Pilot Survey Of Machine Learning Techniques In Smart Grid Operations Of Power Systems

Dr. Shafali Jain¹, Ravi Prasad.B², Dr. C. Ashok kumar³, Dr Mohan Dattu Sangale⁴, E. Fantin Irudaya Raj⁵

¹Professor and Head, Department of Electrical and Electronics Engineering, Sagar Institute of Research and Technology, Bhopal, Madhya Pradesh -462041.

² Professor, Department of Computer Science and Engineering, Marri Laxman Reddy Institute of Technology and Management, Hyderabad, India,

³Assistant Professor, Department of Information Technology, PSNA College of Engineering and Technology, Dindigul, Tamilnadu - 624622. India.

⁴Associate Professor, Department of Chemistry, Rayat Shikshan Sanstha's Prof.Dr.N.D.Patil Mahavidyalaya Malkapur-perid Dist,Kolhapur-415101, India.

⁵Assistant Professor, Department of Electrical and Electronics Engineering, Dr. Sivanthi Aditanar College of Engineering, Tamilnadu, India.

Abstract: The smart grid discusses to next generation power grids, with multi-directional streams of electricity and evidence to make aextensive distributed network. Through smart grid, the power system converts smart by communicating, sensing, control and applying intelligence. For superlative system, the smart grid technologies are furthercompanionable to certify many roles which can elevate with the amalgamation of the use of substance generation and transmission. The Smart grid is also kept the environment free from pollution; diminish the cost, effective operations, against all categories of threats and danger. Machine learning process is the calculations which help in information handling to discover concealed examples or the forecast of results. The target of this archive is to look at the most utilized strategies of machine learning, for example, Vector Machine Backing, Descriptive Discriminant Analysis, Decision Trees what's more, Neural Networks, in Smart Grid applications. To this end, an examination is done in important distributions of the current writing.

Keywords: Machine learning, Smart Grids, Power Systems, Security Operations, Distributed Energy Sources.

1. INTRODUCTION

Nowadays the issue of voltage strength has liberated the electric market and development of energy utilization. Voltage system stability alludes to the capacity of a force framework to keep up consistent voltages at all transports in the framework subsequent to being exposed to aunsettling influence from a given starting working condition. The past electromechanical lattices have been based on vertical coordinated utility structure to control and produce power. As of late, these force networks have the different various sorts of operational difficulties, for example, reservations in the timetable, expanding infiltration of inexhaustible frameworks, and so on These moves lead to capricious horrendous functions as a result of restricted consciousness of the executives staff and other physical and digital

assaults. The purchasers are constantly experienced these voltage insecurities and requesting quality and better administrations of the force gracefully. Changing electric matrices into keen gadgets, hardware and computational calculations into profoundly dependable and effective keen lattice is expected to beat extraordinary challenges.

Recently, the expanding interest for power moves over significant distance has stressed the importance of soundness in the force lattice. Soundness is alluded to the capacity of the matrix to withstand aggravations and arranged through the idea of aggravation of interest. To address these difficulties, power businesses, public research centers and government have been set up to survive and deal with the issues with planning future frameworks, for example, savvy framework, brilliant network, matrix savvy, and so on Savvy matrix advances have been utilized to disperse power and redesign through two-way interchanges and inescapable processing abilities for improve unwavering quality, control, wellbeing and productivity. Savvy matrix conveys power among buyers and providers and control computerized machines to spare energy what's more, increment productivity, dependability and straightforwardness. It gives securing, checking naturally for interconnected components. It covers from generators through transmission organization and circulation framework for ventures and home clients with their indoor regulators and other astute machines (Rahimi and Ipakchi, 2010). In this investigation, we survey shrewd lattice advancements in power area with various angles. Further, the conversation is about brilliant network norms and later execution challenges are talked about.

The consistent development of computational techniques, explicitly in information the executives and investigation has empowered a few machine learning strategies to be executed in brilliant matrix applications. As indicated by [1], Opower, a main organization in energy data, drives quantifiable investment funds through energy productivity dependent on data. One of the principle difficulties of utilizing savvy matrices is the limit to oversee electric and correspondence organizations, where the measure of continuous data (power quality, price, energy demand, and so on) is connected to the hubs of the framework. Henceforth, the center lies around making man-made reasoning models that can decide, even in unsure conditions (see Figure 1) [2]. When all is said in done, meanings of man-made reasoning are identified with the improvement of techniques and calculations that permit PCs to do cycles and settle on choices along these lines as people do [3]. In area 2, diverse AI methods are examined. They can be actualized in taking care of issues related with the incorporation and the board of Smart Matrices. In area 3, a few applications with respect to the security also, productivity of electric organizations dependent on AI are appeared. In area 4, a similar assessment of attributes is set up so as to pick a calculation. At last, area 5 incorporates a progression of ends.

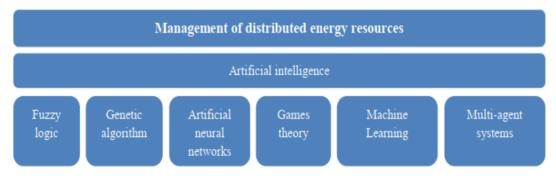


Fig.1 AI system for DMS

Machine Learning Techniques

Machine learning is a data analysis technique in whichcomputers are taught to make decisions based on experience. This learning process uses calculation methods to 'learn'. Thealgorithms improve their performance adaptively as the number available samples increases. With the increase in the amount Big Data, Machine Learning has become a crucial techniqueto solve problems. It involves two methods: supervisedlearning, which trains a model with previously known input andoutput data so it can predict future outputs and unsupervisedlearning, which finds hidden patterns and intrinsic structures within the input data [4].

In Figure 2, machine learning techniques are classified into supervised and unsupervised:

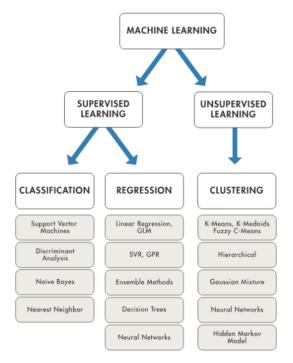


Fig. 2 Machine Learning Techniques

Backing Vector Machines Or Support Vector Machines

Support vector machines (SVM) originate from the work on stochastic learning hypothesis and were presented during the 90s by Vapnik and his associates [5]. In spite of the fact that SVM were initially considered for taking care of twofold grouping issues, they are right now used to take care of different kinds of issues (relapse, gathering, multiclass characterization). There are a few fields in which SVM have worked effectively, for example, PC vision, character acknowledgment, text and hypertext arrangement, protein characterization, common language preparing and time arrangement examination. Indeed, since their presentation, they have procured a merited acknowledgment because of their strong hypothetical establishment [6].

As indicated by [7], "a SVM maps the section focuses into a trademark space of higher measurement (for example on the off chance that the section focuses are in R2 at that point

they are planned by the SVM to R3) and finds a hyperplane that isolates them and augments the edge m between the classes in said space" (Figure 3).

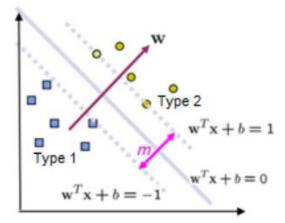


Fig. 3 The decision frontier must far from the data. Source

Descriptive Discriminant Analysis (DDA)

The Discriminant Analysis is a measurable multivariable method whose design is to examine if there are critical contrasts between gatherings of items with respect to a bunch of factors estimated on said objects. For the situation that they exist, their temperament must be clarified and subsequently encourage strategies for systematical characterization of groundbreaking perceptions of an obscure inception in one of the examined bunches [8]. An issue of discriminant investigation is introduced when it is important to clarify a subjective variable dependent on a certain number of quantitative factors called clarified factors or indicators. DDA can be perceived as a bunch of techniques and measurable systems arranged to two destinations that might be corresponding [9]: (1) Determine if the watched factors can recognize (separate) the r bunches from the earlier. This target has graphic nature and is identified with the head parts investigation. It is evident now that significance is given to the development of bidimensional portrayals of the people, factors and gatherings from the earlier. (2) Build arrangement rules (decisional rules) to appoint each new item to one of the gatherings from the earlier. This goal is decisional and is connected to probabilistic strategies. For this methodology, both the development of choice standards and the systems for ensuing assessment are urgent.

Decision Tree

A Decision tree is a portrayal of a multivariate work which can be utilized in commonsense regular applications through the advancement of current PCs. The interest for their commonsense use had its beginning in the requirements of Social Sciences with crafted by Son Quist-Morgan (1964), the AID (Programmed Interaction Detection) programming. This was one of the primary strategies for information change in arrangement trees. DT risen above from simply being an illustrative portrayal in dynamic courses to turning into a helpful and simple to-utilize apparatus [10]. In [11], choice trees are additionally characterized as "graphical portrayals of potential answers for dynamic measures under specific conditions". It is one of the most ordinarily utilized regulated learning calculations in machine learning and can perform order or relapse undertakings. The comprehension of its working will in general be straightforward and vigorous simultaneously. To produce the ideal tree, survey every development among all potential trees and decide the root hub and resulting hubs, the calculation must quantify the expectations acquired, evaluate them to look at them and pick the best one. All togetherto measure and assess, it uses diverse functions being Index Gini

and Information Gain the most well-known. The latter uses the term known as entropy. The division of nodes will be repeated until the maximum possible depth of the tree is reached or the nodes are limited to a minimal quantity of samples in each leaf [11].

Application Of Machine Learning Techniques In Smart Grids

The execution of AI strategies can include the phases of the incorporated electric organization with sustainable power sources, for example, the expectation of energy on a short also, medium term premise. This segment examines a portion of the uses of AI calculations. Singh in [18] proposes a hereditary calculation (GA) to take on aarranging issue in which the best area and dimensioning of a DG unit should be advanced inside an outspread organization of 12 transports. The goal is to augment the advantages of dissemination network administrators (DNO), evaluated in the investment funds of power costs because of the utilization of DG. The creator utilizes a GA in light of Darwin's regular choice, in which the example populace keeps iteratively changing (there are a few spots also, sizes of DG). Hereditary administrators, for example, transformation and blending are embraced until as well as can be expected be reached in terms of size and area [19]. In [20], a model is proposed to figure electric energy costs in Colombia by utilizing fake neural organizations. Two organization structures are utilized taking as info a progression of day by day costs in the initial one and a progression of costs in addition to the normal degree of the supplies in the subsequent one. The outcomes are looked at in a Generalized Auto-Regressive Conditional Heteroscedastic(GARCH) model contribution favorable circumstances inside the inspecting time be that as it may, a superior exhibition of neural organizations outside the example. The authentic information was acquired from the XM Company having a place with the ISA gathering, with a sum of 120 days of preparing also, 31 days of the next month to check the estimate. In [21], a consecutive AI calculation with an gradual solver of least squares is contrasted and a SVM with respect to the administration of a structure's shrewd lattice. The archive expresses an AI stage with the referenced calculations and applied to savvy networks dependent on SG. It can examine the development of the inhabitants, offer short term estimates on energy as in [22] and allot sustainable energy assets. In the lead position, the profile of the inhabitant is caught by the inside situating framework progressively with Wi-Fi-based information investigation.

The energy profile is extricated through a constant estimating framework that breaks down the electric loads. Thereafter, the tenant's profile and the 24-hour energy profile are melded with the expectation utilizing an onlinedistributed AI methodology that refreshes its information base continuously. In light of the guage profile of the inhabitant and his energy utilization, the sun oriented fuel source is apportioned in the extra electric organization so as to diminish the most extreme request of the principle electric organization. In [23], Saeed Ahmed, Youngdoo Lee and Insoo Koo propose a managed AI plan to identify the covered up cyberattack in the assessed estimating information that are accumulated through a brilliant lattice's correspondence organization. It is a component for the choice of attributes dependent on AI for the recognition of CDC (digital trickery inclusion) assaults that encroach the correspondence network information inside the SG. Henceforth, a hereditary calculation was utilized to choose the particular and prejudicial attributes. The ideal attributes that are picked are utilized as a contribution for the SVM to distinguish mistaken information which are embedded in the dataset by digital privateers that have past information on the organization geography. The SVM naturally learns the choice furthest reaches that can be achieved by the most extreme mathematical deviation between the unconfirmed and traded off information focuses. At that point, it arranges the testing information as either undermined or positive. As indicated by [24], security is one of the principle difficulties of new ventures in organizations and interchanges.

The absence of awesome adaptability, programmability and far off administration has driven to the ascent of new organization standards, for example, SDN which awards the referenced highlights alongside different advantages. SDN gives adaptable control of PC networks by sorting out shoppers in the organization information plane by means of a unified regulator. Be that as it may, progress is still delayed similarly as accomplishing a predictable and solid security arrangement. Organizations have dynamically developed too as the assaults that they can endure. The principle concern is that the conventional security conventions don't concede the satisfactory assurance to said organizations. Late advances in counterfeit insight, AI, profound learning and full scale information offer occasions to handle the difficulties on network security what's more, their right conduct. The tests are done with distinctive learning procedures, for example, hereditary calculations, SVM, bunch focus + K-NN and ANN have demonstrated recognition exactness of over 99%.

In [25], the SG is an enormous scope organization and is an indispensable part of the Internet of Things (IoT). For a more successful Big Data examination, dependable answers for IoT networks are being planned so numerous choices can be made progressively at the edge of the organization, near where the information are produced. Gaussian capacities are generally applied in the field of measurable machine learning, design acknowledgment, versatile calculations for work estimation etc.

2. CONCLUSION

The smart grid technologies have been started since when the technology was first introduced. The developed countries already change their traditional power systems into smart grids bust still they have some major issues related to policies, standards and security. The less developed countries still lagging far behind by every economical and technical aspect. But these countries taking strong initiatives to develop their manpower and spending more funds on smart grid projects. Smart grid technology is a beneficial technology for power system stability, customer's satisfaction, load distribution and all types of grid operations. The emergence of smart grid technologies will give friendlier environment for future, better power supplies services. Through this short review, the new researchers in the field of smart grids take benefits to understanding about smart grid, its standards and recent challenges for further research.

The development of computational systems has opened the door to a world of opportunities for machine learning applications through algorithms or hybrid methods that improve efficiency and are becoming progressively more powerful and capable of processing large amounts of information. The information that needs to be processed is ever-increasing, requires more accuracy, lower training times and faster response times. The migration of the electric sector towards smart grids demands the continuous development of machine learning techniques since their implementation can harmoniously integrate all the components used which grants reliability in smart electric systems as well as guaranteeing a service of quality, efficiency and continuity.

3. REFERENCES

 Business Wire, "Opower Announces 10th Utility Customer in Minnesota; Saves Residents More Than \$6 Million on Energy Bills," Business Wire, 2011. [Online]. Available: https://www.businesswire.com/news/home/20110817 005814/en/Opower-Announces-10th-UtilityCustomer-Minnesota-Saves.

- [2] V. A. Gómez, C. Hernandez, and E. Rivas, "Management of Distributed Energetic Resources," vol. 12, no. 20, pp. 9506–9514, 2017.
- [3] R. P. Ino, "¿QueesInteligencia Artificial?"
- [4] MathWorks, "Aprendizajeautomático: Trescosasqueesnecesario saber MATLAB & Simulink." [Online]. Available: https://la.mathworks.com/discovery/machinelearning.html.
- [5] B. E. Boser, I. M. Guyon, and V. N. Vapnik, "A Training Algorithm for Optimal Margin Classifiers."
- [6] E. J. Carmona Suárez, "Tutorial sobreMáquinas de VectoresSoporte (SVM)."
- [7] G. Betancour, "Las máquinas de soportevectorial (SVMs)," Sci. Tech., no. 27, pp. 67– 72, 2005.
- [8] Dougal, R., A. Monti and F. Ponci, 2006. The incremental design process for power electronic building blocks.Proceeding of IEEE Power Engineering Society General Meeting, 2006.
- [9] Ericsson, G.N., 2010. Cyber security and power system communication-essential parts of a smart grid infrastructure. IEEE T. Power Deliver., 25(3): 1501-1507.
- [10] Ericsson, G., A. Torkilseng, G. Dondossola, T. Jansen, J. Smith, D. Holstein, A. Vidrascu and J. Weiss, 2007. Security for information systems and intranets in electric power systems. Tech. Brochure., (TB): 317.
- [11] Universidad de Costa Rica. Centro de Investigación en MatemáticaPura y Aplicada., W. Castillo, and O. R. Rojas, AnálisisDiscriminanteDescriptivo: Teoría, Algoritmo y Software, vol. 6, no. 1. Centro de Investigación en MatemtáicaPura y Aplicada, Universidad de Costa Rica, 2009.
- [12] C. N. Bouza and A. Santiago, "La Minería De Datos: Arboles De Decisión Y Su Aplicación En EstudiosMédicos," vol. 2, no. November, pp. 64–78, 2012.
- [13] J. I. Bagnato, "Arbol de Decisión en Python: Clasificación y predicción.," APRENDE MACHINE LEARNING, 2018. [Online]. Available: http://www.aprendemachinelearning.com/arbol-dedecision-en-python-clasificacion-yprediccion/.
- [14] L. Rokach and O. Maimon, "Top-Down Induction of Decision Trees Classifiers—A Survey," Appl. Rev., vol. 35, no. 4, 2005.
- [15] F. Sancho Caparrini, "AprendizajeInductivo: Árboles de Decisión," 2018. [Online]. Available: http://www.cs.us.es/~fsancho/?e=104.
- [16] E. Acuna, "Mineria de DatosArboles de Decision."[15] J. R. Quinlan, "Induction of Decision Trees," Mach. Learn., vol. 1, pp. 81–106, 1986.
- [17] F. Sancho Caparrini, "RedesNeuronales: unavisión superficial," 2017. [Online]. Available: http://www.cs.us.es/~fsancho/?e=72.
- [18] C. A. Ruiz, M. Susana, B. Autor, and J. D. Matich, "Universidad TecnológicaNacional – Facultad Regional Rosario Departamento de IngenieríaQuímicaGrupo de InvestigaciónAplicada a la IngenieríaQuímica (GIAIQ) RedesNeuronales: ConceptosBásicos y Aplicaciones," 2001.
- [19] B. Biswal, D. Sattianadan, M. Sudhakaran, and S. S. Dash, "Optimum Allocation of Distributed Generation Based on Nodal Pricing for Profit and Social Welfare Maximization," Adv. Mater. Res., vol. 768, pp. 364–370, Sep. 2013.
- [20] H. Xu, H. Huang, R. S. Khalid, and H. Yu, "Distributed machine learning based smartgrid energy management with occupant cognition," 2016 IEEE Int. Conf. Smart Grid Commun.SmartGridComm 2016, pp. 491–496, 2016.

[21] Q. Cheng, J. Yao, H. Wu, S. Chen, C. Liu, and P. Yao, "Short-term load forecasting with weather component based on improved extreme learning machine," 2013 Chinese Autom. Congr., pp. 316–321, 2013.